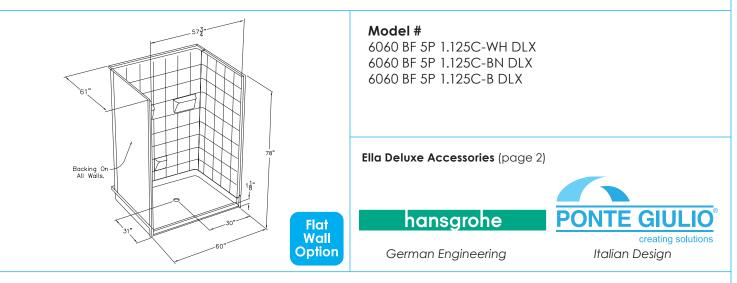
Callo by ella's bubbles

Barrier Free, Roll In Shower 60" x 60" **Ella Deluxe** - Center Drain



Outside Dimensions: 60" W x 61" L x 78" H Shipping Dimensions: 60" W x 48" L x 72" H Shipping Weight: 576 lbs. Net Weight: 563 lbs. Threshold Height: 1.125" Change of Level

Package Options:

- White (W), Bone (BN) or Biscuit (B) Shower Panels
- Standard, Plus 24, Plus 36, Freedom, Deluxe, or Elite
 (acception futures in white, brilliant or estin)
- (premium fixtures in white, brilliant or satin) • Flange Trim Molding Kit
- Multi-Piece Window Trim Kit
- Flat Wall Option: no soap ledges

Panels:

Shower Base	61" W	хć	60″ L x	3.5"	Н
Side Wall Panel Left	61" W	x 7	78″ H		
Side Wall Panel Right	61" W	x 7	78″ H		
Rear Wall Panel Top	60" L	х3	34" H		
Rear Wall Panel Bottom	60" L	x 4	14" H		

Features:

- Premium marine grade gel-coat, five piece shower with 8" classic tile pattern
- Wood and steel reinforced walls for placing grab bars and seats anywhere (not dependent on stud locations)
- Easy shower wall assembly pin-lock system allowing front side installation
- Precision fit wall panel seams (match into grout pattern)
- Grip-Sure[™] floor texture
- Self supporting, pre-leveled shower base (no mudset required)
- Shower door friendly (squared corners allow door installation)
- Ships pre-assembled, heavy duty crating protects product in transit

Accessories:

- [5] Three (3) Straight Fine Brushed Stainless Steel Grab Bars (Two (2) 36" and One (1) 18")
- [9] 24" x 16" Four-Legged Foldup Seat, 500 lb. cap
- [11] Fine Brushed Finish Stainless Steel Curtain Rod
- [12] Collapsible Rubber Dam White with End Caps
- [13] 2" Chrome Strainer, Brass Drain with Friction Seal
- [14] 66" x 74" Heavy Weighted Shower Curtain

Hansgrohe:

- [1] Hand Shower, Chroma E75 3 Jet
- [2] Vinyl Techniflex Hose
- [3] Wall Outlet Elbow in Chrome
- [4] Hand Shower Alternate Wall Mount in Chrome
- [7] HG Focus E Pressure Balance Valve
- [8] Interchangeable iBox Universal Plus

Ponte Giulio:

- [6] Ergonomic Hand Shower Holder ABS Chrome
- [10] Rectangular Stainless Steel Soap-Sponge Basket

Codes:

IPC, UPC, ANSI Z 124.2, NAHB, HUD, FHA

Warranty:

30 Year Limited Lifetime Warranty (on shower panels)*

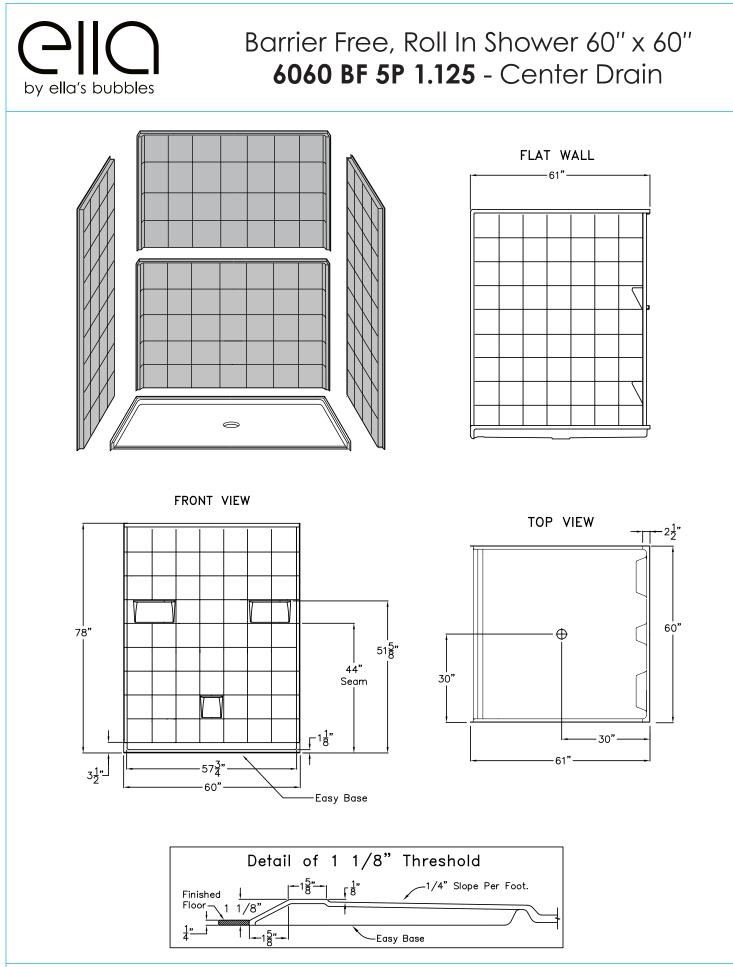
*For more information please visit www.ellasbubbles.com

L Change of Level threshold has manageable 1/4" vertical rise to easily coordinate with minimum finished flooring.

C by ella's bubbles

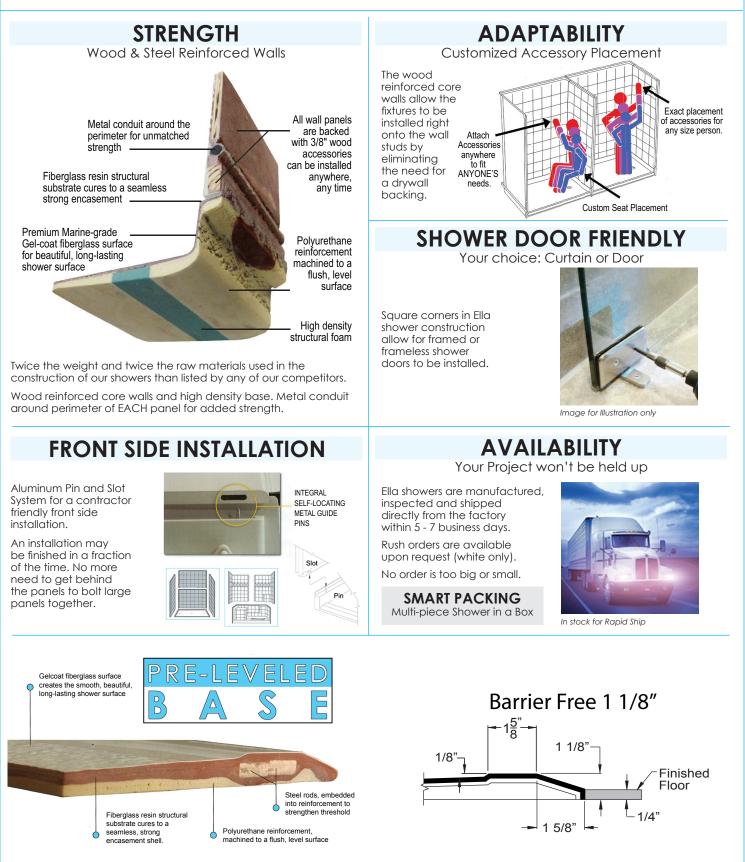
Barrier Free, Roll In Shower 60" x 60" Ella Deluxe Accessories





Clic by ella's bubbles

Barrier Free, Roll In Shower Features



Page 4